PM Handwriting 6 Victorian Modern Cursive




Contents

	Are you ready to write? 2	Diagonal joins to 's'
	Correct letter formation	Diagonal joins and
	Unjoined letters	speed loops
	Letter groups5	Self-assessment:
	Capital letters6	Diagonal joins
	Numerals 7	Touch joins
		Self-assessment:
	Speed loops	Touch joins
	Speed loops from clockwise	Horizontal joins
	finishers 8	Horizontal joins to 'e'
	Speed loops to ascenders 10	Horizontal joins to 's'
	Speed loops to 11	Horizontal joins and
	Speed loops f m	speed loops
	descenden to ascenders 12	Horizontal joins from
	Practising peed to ps	Self-assessment:
	Joins	Horizontal joins
	Diagonal joins	-
•	agonal joins to	Legibility: Slope, space
	a 'z'	and size
	Diagen l joint from 'q' 19	Slope
	Diagona cons from 's' 20	Spacing
		Size


PM Handwriting 6 learning features

Large letter models to reinforce the skill or join	Revision and practice of tricky joins
Speed loops from clockwise finishers Final loops if you verve if after and werk flames Speed loops from clockwise finishers Speed loops from cloops finishers Speed loops from	Horizontal joins to 's' Romanier iche provide forsyntalig er 'itte shape of de 'i dawid change. NS Make a campil horizontal weep, i Cosy these itter port. In f. or we were port. Cosy the set the neuronover, resport on the When the neuronover, resport on the Man esidence is sparze, they made understee and chane over rightings. or unexplained hollows in the so may not have, photo or forsile to are real, their existence is no leave resplaced or denovaurt
Revision and practice of speed loops	QR codes linked t extension activitionselected pages

	Consolidation
	Unjoined letters
	Patterning exercises 38
	Capital letters
	Numerals 40
25	Punctuation 41
	Double letter combinations 42
	Converting between scripts 45
	• • • • • • • • • • • • • • • • • • • •
	Print script: Labelling maps 46
′28	Print script: Labelling
′	diagrams
	Print script: Labelling
	timelines
۲′ 31	Using pen lifts
	Legibility: Slope 50
	Legibility: Spacing
acing	Legibility: Size 52
	Speed and legibility53
33	Handwriting in context 54
	Reflective writing activity 55
	Teacher observation guide 56




Speed loops from clockwise finishers Copy these letter pairs and words with speed loops from 'y'. Speed loops help you to write faster and with fluency. yellow yam yoghurt Speed loops from g, j, y and z cross youthful typewriter tyre at the baseline. Make the loop about half the width of a letter. loop crosses here tter pairs and words with speed loops from 'z'. Copy these Copy these letter pairs and words with speed loops from 'g'. av an ah a ai al aa. ao ar lra <u>yn</u> \mathcal{N} glaa alore lizarre pretre aate green again aenera araesi ainaer Copy these letter pairs and words with speed loops from 'j'. WMUYN Сору. WW araviti uouna yeann adjust rejoice suliec injury mage fuzzy alrin amanna



9780170424

SBN: 9780170424080



yeast myth yacht lyrics mayonnaise year

hazelnut dassling mare trozen hazard MAA Remember: no speed loop is needed if a word ends in g, j, y or z.

Nitr tonar majority

flying lalu Yani

9

Copy the text. Take special care with your slope, spacing and size.

The Bermuda Triangle is an area where many		
mysterious incidents have occurred. Dozens of ships,		
planes and people have disappeared under strange		
circumstances with no good explanation. The triangle is		
located off the east coast of Mexico and the United		
States of America, in the Atlantic Ocean. The three		
points of the triangle are the cities of Miami and		
San Juan, and the island of Bermuda.		
Peer review		
Ask your partner to give you some feedback on how well you wrote the above. Ask them to notice how legible your handwriting is.		
2 stars (two things you did well)		
<u>جيج</u>		



I wish (a way for you to improve)

ISBN: 9780170424080

PM Handwriting is a carefully sequenced program of handwriting instruction for Foundation to Year 6. It is designed to support students in developing a fluent, legible and automatic handwriting style.

